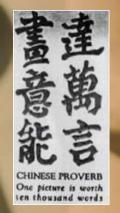


A Picture is Worth A Thousand Words and an Experiment is Worth Fifty Slides: Development of Experiments in Health Physics To Reinforce Basic Radiation Protection Concepts

S. Landsberger, T. Tipping and W. S. Charlton
Nuclear Engineering Teaching Laboratory
University of Texas at Austin
USA









Radiation Protection Educational Challenges











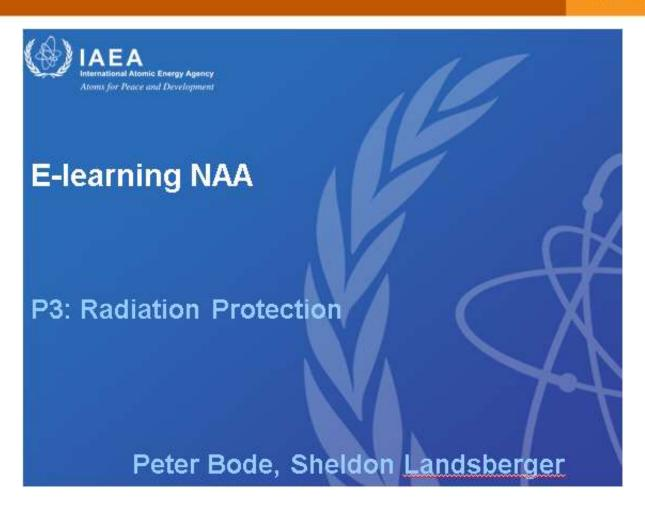
https://www.orau.org/health-physics/index.html



Teaching Objectives

- Terminal Training Objectives:
 - Provide the basic knowledge of radiation protection concepts through traditional classroom lectures and detailed experiments
- Enabling Training Objectives:
 - Provide modern experimental equipment to perform laboratories in radiation, radiation protection, nuclear instrumentation and radiochemistry







Nuclear and Radiation Engineering at UT-Austin Vision Mission

- A nationally and internationally recognized program that promotes
 - basic & applied research and training/education in nuclear science and engineering and
 - technology development to support the nation's critical mission needs

- Educate the next generation of leaders in nuclear science and engineering
- Conduct leading research at the forefront of the international nuclear community
- Apply nuclear technology for solving multidisciplinary problems
- Provide service to the citizens of Texas, the U.S., and the international community




Facilities

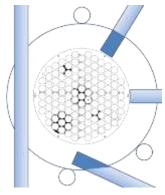
Radiation Sources

- 1.1 MW TRIGA Nuclear Reactor
- Thermo MP320 14-MeV Neutron Generator (1x10⁸ n/s with a Pulse Rate up to 20 kHz)
- Neutron, α , β , and γ Radiation Sources

Beam Port Facilities

- Neutron Radiography
- Neutron Depth Profiling
- Prompt-Gamma Activation Analysis
- Fast Neutron Facility

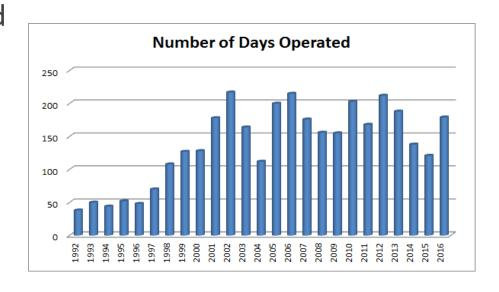






Reactor Utilization

- The NETL Reactor is operated approximately 200 days per year
- This includes operation for
 - education
 - undergraduate research
 - graduate research
 - external research collaborations, and
 - irradiation services



Health Physics is of Paramount Importance



Laboratory Facilities

- Analytical Laboratories
 - NAA Laboratory
 - Radiation Effects and Detector Development Laboratory
 - Gamma-Ray Spectroscopy Laboratory
 - Chemistry and Sample Preparation Laboratory
 - Radioactive Experiment and Radiochemistry Laboratory
 - Corrosion, Embrittlement, and Electrochemistry Lab
- Detector Systems
 - Three Compton Suppression γ-Ray Spectroscopy Systems
 - β- γ and γ - γ Coincidence and α -Spectroscopy System
 - Numerous Portable Instruments
- Nuclear and Applied Robotics
 - Develop and deploy advanced robotics in hazardous environments to minimize risk for the human operator





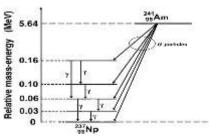
Major Courses in Health Physics/Nuclear Instrumentation

- Radiation and Radiation Protection Lab - 2 weeks
 - 8 laboratories
- Gamma-Ray Spectroscopy one semester
 - 6 laboratories
- Nuclear and Radiochemistry one semester
 - 6 laboratories
- Nuclear Forensics Summer Course
 one month
 - 6 laboratories









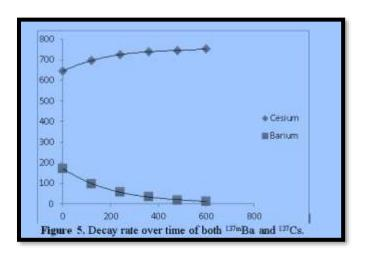


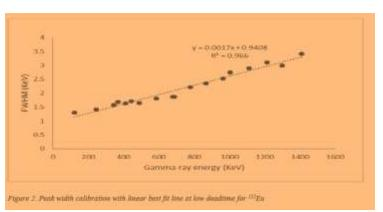
Laboratory Classes

- Personnel Monitoring
- Radiation Statistics
- Gamma Spectroscopy
 - uncertainty measurements
 - resolution
- Reactor Health Physics
- Contamination Lab
- Liquid Scintillation Counting
 - Tritium in H₂O
- Half-Life Measurement
 - ¹³⁷Cs ^{137m}Ba generator
 - Secular equilibrium

- Neutron Shielding
- GM Counting
- Gamma Shielding (¹³⁷Cs source)
- Simple Shielding with Pb and Al shields
 - $-1/r^2$ concepts;
 - $I = I_0 * e^{-\mu x};$
 - Gamma Spectroscopy with Nal
- Gamma-Ray Efficiency Calibration
- Fission Product Identification HP(Ge)
- Self- Attenuation of Photons in NORM
- Radiochemistry Extraction
- 137Cs depth profile soil analysis







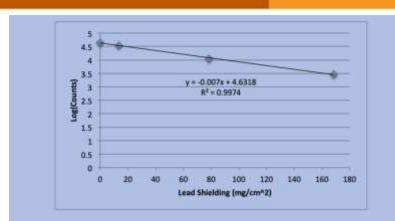
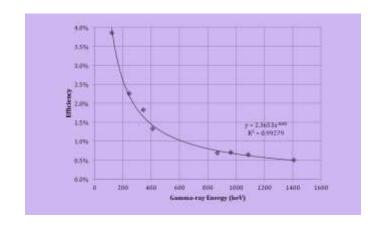


Figure 3: Logarithmic relation between shielding and gamma counts, discounting data points where final range of linearity and penetration was reached.





Conclusions

 Addition of an array of health physics/nuclear instrumentation experiments in traditional courses has been viewed very positively by all the students in all the courses

Experiments have cemented many of the fundamental aspects of health physics concepts



